BOAT TOP HARDWARE

- Stainless Steel and Aluminum Tubing
- Square Aluminum Tubing
- Square Aluminum Top Fittings
- Stainless Steel Top Fittings
- Zamak Top Fittings
- Nylon Fittings






Charlotte • Los Angeles • Seattle 1.800.325.7513

www.morseindustries.com

STAINLESS STEEL & ALUMINUM TUBING



Round Stainless Steel Tubing

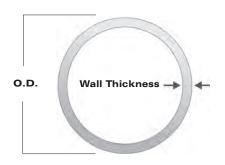
We maintain an extensive inventory of 304 and 316L ornamental stainless steel tubing (ASTM A554 TIG Weld). Tubing is available in 20' and 24' lengths with heavy-duty packaging materials to ensure the best possible protection in transit. Standard finishes include: as welded (mill finish), 600 grit (polished and buffed) and linear buff (#8 mirror finish). Tubing stock on hand can vary. Call for ship times. *Asterisked items are regular stock items.

O.D.Si	ze			Wall	Thickness			
	.028	.035	.049	.065	.083	.095	.109	.120
1/2"	S14-1228	S14-1235	S14-1249	S14-1265	S14-1283			
5/8"	S14-5828	S14-5835	S14-5849	S14-5865	S14-5883	S14-5895		
3/4"	S14-3428	S14-3435	S14-3449*	S14-3465*	S14-3483	S14-3495	S14-34109	
7/8"	S14-7828	S14-7835*	S14-7849*	S14-7865*	S14-7883	S14-7895	S14-78109	S14-34120
1"	S14-1028	S14-1035	S14-1049*	S14-1065*	S14-1083	S14-1095	S14-10109	S14-10120*
1 1/8"	S14-11828	S14-11835	S14-11849	S14-11865*	S14-11883	S14-11895	S14-118109	S14-118120
1 1/4"	S14-11428	S14-11435	S14-11449	S14-11465*	S14-11483*	S14-11495	S14-114109	S14-114120*

Aluminum Drawn Tubing

Bright dip anodized finish for durability and quality appearance. A23-7858 also available in black 20' lengths. A23-1065 available in anodized satin finish only.

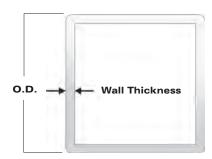
Part Number	O.D.	Wall Thickness	Lengths
A23-3458	3/4"	.058"	20'
A23-7858	7/8"	.058"	16', 20', 24'
A23-7865	7/8"	.065"	20', 24'
*A23-1065	1"	.065	18' 8"
*A23-1098	1"	.098	20'
*Special order			



Aluminum Square Tubing

Anodized satin finish with radius corners. Square fittings also available.

Part Number	O.D.	Wall Thickness	Lengths
A40-4171	1" x 1"	.062"	20', 24'
A40-4175	1 1/4" x 1 1/4"	.062"	20'



Tubing / Canvas Hardware

All Stainless Steel Top Fittings are made of high quality cast 316L highly polished stainless steel. Outside Eye Ends and Jaw Slides with Bolt come with 1/4"-28 stainless steel set screws.

Outside Eye Ends

<u>-</u>	
Part Number	Tube Size
F11-0100	7/8" O.D.
F12-0101	1" O.D.
F11-0204 Heavy Duty	7/8" O.D.
F12-0205 Heavy Duty	1" O.D.
F17-0106 Heavy Duty	1 1/4" O.D.











Inside Eye Ends

Part Number	Tube Size
F11-0174	7/8" O.D.
F11-0175	3/4" O.D.
FIE-0172	7/8" O.D. for .058 aluminum drawn tubing





F11-0174 FIE-0172

F11-0175

Jaw Slides with Bolt

Part Number	Tube Size					
F11-0160 F12-0161 F11-0264 Heavy Duty F12-0265 Heavy Duty F17-0166 Heavy Duty	7/8" O.D. 1" O.D. 7/8" O.D. 1" O.D. 1 1/4" O.D.	F11-0160	F12-0161	F11-0264	F12-0265	F17-0166

Hinged Jaw Slides

Jaw Slides are hinged at the top with a concealed pin and do not come apart like the traditional Break Apart Jaw Slides. Attaching additional hardware to an existing frame or welded railing has never been easier or more attractive.

Part Number	Tube Size			
F11-0264B	7/8" O.D.	0.50	100	1000
F12-0265B	1" O.D.		1 00	7
F17-0266B	1 1/4" O.D.	(1) (1)	1	H Land
		F11-0264B	F12-0265B	F17-0266B

Tubing / Canvas Hardware

All Stainless Steel Top Fittings are made of high quality cast 316L highly polished stainless steel.

F16-0015

Windshield Side Mount with Bolt

The Windshield Side Mount with Bolt fitting is designed to fit today's radius top windshields. It allows the fabricator to install a convertible or bimini canvas top directly to the windshield instead of down on the deck or inside panel. It can also be rotated a few degrees each way to aid in alignment with the top caps.

Part Number	Radius	
F16-0015 *F16-0016	.4375 .500	
*Special order		



Deck Hinges for #10 Fasteners

Part Number	Туре		-50	-50
F13-0235A F13-0220 F13-0220B	Adjustable with bolt 4-hole heavy duty with bolt 4-hole heavy duty without bolt	F13-0235A	F13-0220	F13-0220B
F13-0200 F13-0210 F13-0210B	Straight with bolt Straight with removable pin Straight without bolt	F13-0200	F13-0210	F13-0210B
F13-0211 F13-0212 F13-0201	Straight with F13-0107 pull pin Straight with F13-0108 spring release toggle pin Heavy duty with bolt	F13-0211	F13-0212	F13-0201
F13-0230 F13-0230B F13-0230A F13-0202	Angled base with bolt Angled base without bolt Angled base with F13-0210-RP spring release toggle pin Heavy duty angled base with bolt	F13-0230 F13-0230E		F13-0202
F13-0240 F13-0240A F13-0240B	Concave base with bolt Concave base with F13-0210-RP spring release toggle pin Concave base without bolt	F13-0240	F13-0240A	F13-0240B

Tubing / Canvas Hardware

Flush Deck Hinge

Part Number Type

F13-0236B Quick release for easy use



F13-0236B

360-Degree Swivel Deck Hinge

Part Number	Type
F11-0237	360° Swivel deck hinge base
F11-0106	7/8" eye end for swivel deck hinge
F12-0106	1" eye end for swivel deck hinge
F17-0107	1 1/4" eye end with double set
	screws for swivel deck hinge









F11-0237

F11-0106

F12-0106

F17-0107

Side Mount Deck Hinges

Part Number	туре
F13-0250	2-hole side mount
F13-0255	4-hole side mount





F13-0250

F13-0255

Deck Strap (Pad Eye)

Part Number Type

F16-1200 3/16" opening



F16-1200





Tubing / Canvas Hardware

All Stainless Steel Release Pins are made of high quality stainless steel.

Quick Release Pins and Lanyards

Quick Release Pil	ns and Lanyards	
Part Number	Туре	
F13-0102 F13-0105 F13-0106 F13-0107 F13-0108 F13-0101 F13-0210-RP F13-2801	6" wire lanyard 1" x 1/4" pin with 6" lanyard 3/4" x 1/4" pin with 6" lanyard 1" x 1/4" pin with 6" lanyard and tab Cam release pin with 6" lanyard and tab 1" x 1/4" pin only Release pin for deck hinge F13-0210 Snapper release pin for square tubing	
	F13-0102	
	F13-0105	
	F13-0106	
	F13-0107	
	F13-0108	
F13-0101	F13-0210-RP	F13-2801

ZAMAK TOP FITTINGS

Tubing / Canvas Hardware

Zamak is a zinc alloy consisting primarily of aluminum, magnesium and copper. Chrome or nickel plated for a hard, durable finish.

Chrome Heavy Duty Outside Eye End

 Part Number
 Tube Size

 F80-0104
 .875" 0.D.



Chrome Heavy Duty Jaw Slide

 Part Number
 Tube Size

 F80-0164
 .875" 0.D.



Chrome Two Hole Side Mount

Part Number Type
F80-0250 Two hole side mount



F80-0164

Chrome Deck Hinges for #10 Fasteners

Part Number Type
F80-0200 Straight deck hinge with bolt
F80-0230 Angled deck hinge with bolt





Nickle Plated Deck Strap (Pad Eye)

Part Number Type
F80-1200 3/16" opening



F80-0200

F80-1200

Replacement Screws and Bolts

Part Number Description

F92-3000 Allen Head Set Screws for F80-0104, F80-0164

F92-0160SB Bolt for F80-0200, F80-0230

ALUMINUM SQUARE FITTINGS

Tubing / Canvas Hardware

Square fittings are anodized satin finish and work with our square tubing.

Aluminum Square Jaw Slide and Deck Hinge

Part Number **Tube Size** F19-0162 1 1/4" O.D. 1 1/4" O.D. F19-0165





NYLON FITTINGS

Tubing / Canvas Hardware

All Nylon Fittings are made of non-breakable, black nylon resistant to sun and sea damage in matte finish.

Jaw Slides

Part Number **Tube Size** 3/4" O.D. *F40-0804BN 7/8" O.D. F40-0878BN *Special order





Outside Eye Ends

Part Number Tube Size F40-0718BN 7/8" O.D.



Inside Eye Ends

Part Number Tube Size F40-0265BN 3/4" O.D. F40-0278BN 7/8" O.D.





F40-0265BN F40-0278BN

Side Mounts

All Side Mounts fit A52-0037 Aluminum Slide Track.

Part Number Type

F40-0100BN 2-hole side mount

Side mount/slide with regular F40-0101BN

1/4" thumb screw

*F40-0105BN Side mount/slide with 1/4" head screw

*Special order







F40-0100BN F40-0101BN

F40-0105BN

NYLON FITTINGS

Tubing / Canvas Hardware

All Nylon Fittings are made of non-breakable, black nylon resistant to sun and sea damage in matte finish.

Deck Hinges

Large slide locks fit A52-0037 aluminum slide track with fillister head lock screw.

Part Number	Туре
F40-0401BN	Small
F40-0504BN	Large
F40-0505BN	Angled
F40-0604BNL	Left large slide lock
F40-0604BNR	Right large slide lock



Channel End Caps

Part Number F90-0404BN F90-0429BN



Lash Hook F90-0404BN F90-0429BN

Part Number

*F40-0900BN

J

F40-0900BN

Slide Lock with Fillister Head Screw

Part Number

F40-0600BN



F40-0600BN

Nylon Head Screw

1/4" #20 screw fitting all Side Mounts and Deck Hinges.

Part Number

F40-0424BN F40-0425BN



F40-0424BN



F40-0425BN

Two Hole Eye Strap

Part Number

F40-0704BN



F40-0704BN

Replacement Screws and Bolts

Part Number	Description
F92-F401	Allen Head Set Screws for F40-0878, F40-0804, F40-0718
F92-F402	Bolt for F40-0401, F40-0504, F40-0505, F40-0604
F92-F404	Bolt for F40-0100BN

^{*}Special order

MOORING POLES

Tubing / Canvas Hardware

Canvas Support Poles feature a space-saving, 3-in-1 design. The 7/8" and 3/4" diameter bright anodized aluminum tubing telescopes to 55" for the smaller size and 70" for the larger size, and features a .058 wall for extra strength. The collar is available in white nylon or aluminum with a special wing-tip screw for easy tightening.

Complete Pole w/ Zamak Collar

Small: M80-0010 Large: M80-0020

Complete Pole w/ Nylon Collar

Small: M40-0010 Large: M40-0020





Efficient 3-in-1 Design

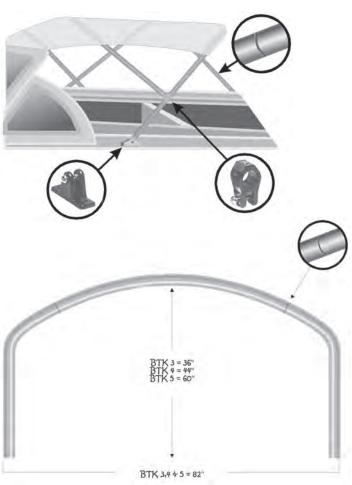
CANVAS TOP FRAMES

Tubing / Canvas Hardware

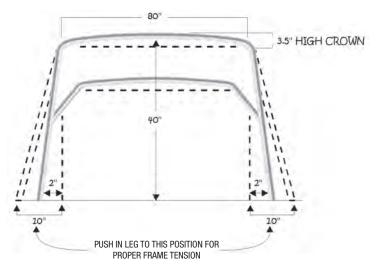
Canvas Top Frames are convenient options for boats 40" to 80" in beam. Each frame is made of 7/8" bright-anadized aluminum tubing, eliminating the possibility of oxidation and retaining a clear, sparkling finish for years to come.

BTK-1: Black Nylon Fittings (one frame per carton)

One frame; two 7/8" Black Jaw Slides; two Large Black Deck Hinges; two Black Deck Straps; four 7/8" Black Inside Eye Ends; four 1" Nic/Brass Slides; two 1" Nic/Brass Snaps.



BTK-3,4,5: No Fittings. Frame Only. 82" wide 3-part frame with internal splices.



BTK-2: Black Nylon Fittings (two frames per carton)

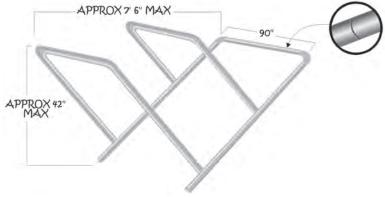
Two frames; two 7/8" Black Jaw Slides; four Large Black Deck Hinges; four Black Deck Straps; eight 7/8" Black Inside Eye Ends; eight 1" Nic/Brass Slides; four 1" Nic/Brass Snaps.

BTK-6: Bimini Boat Top Frame

(The boat top design allows for the center bow to be cut to fit the boat width. The insert joining the legs and the bows are permanently bent into the legs allowing for easy connection of the three pieces). Four Black Jaw Slides; two Black Angle Deck Hinges; four Black Straps; six Black Eye Ends; six Buckles; four Snaps.

BTK-7: Bimini Boat Top Frame

Two 316L Stainless Steel Jaw Slides; two Stainless Steel Eye Ends; two Stainless Steel Straight Deck Hinges; two Stainless Steel Pad Eyes; two 70" Crowns; two 51" Short Legs; two 71" Long Legs.



AWNING RAILS AND VINYL WELT

Tubing / Canvas Hardware

Aluminum Awning Rail 135 Degree


Part Number

Type

A52-0034

Bright anodized or mill finish

20' lengths





Aluminum Awning Rail 90 Degree

Part Number

Type

A52-1276

Mill finish 20' lengths





Rigid Vinyl Awning Rail

Part Number

Type

V25-9207

White or ivory





Vinyl Extruded Awning Welts

Awning Welts available in 250' rolls.

Part Number Type
V15-0034BKA Black
V15-0034WHA White





Slide Track Channel

All Slide Tracks are bright anodized finish.

Part Number

Туре

A52-0037

Stocked in 14' length

